
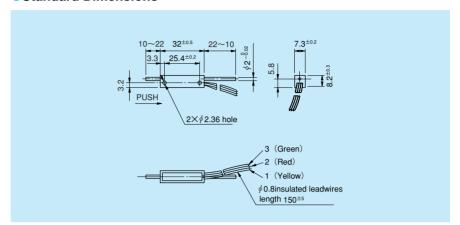
Conductive Plastic



Standard Dimensions



General Specifications

Standard Resistance

Values: 1k, 2k, 5k, 10k, 20k (Ω)

Max. Practical

Resistance Value: 50kΩ

Total Resistance

Tolerance: Standard Class $\pm 15\%$ (L)

Precision Class ±10% (K)

Independent

Linearity Tolerance: Standard Class ±2.0%

Precision Class ±1.0%

Within 0.1% against input voltage

Resolution: Essentially infinite

Output Smoothness:

Contact Resistance

Variation: Within 2% C.R.V.

Power Rating: 0.2W Electrical Stroke: 11 ± 0.5 mm About 12mm

Insulation Resistance:Over 1,000M Ω at 500V.D.C.Dielectric Strength:1 minute at 500V.A.C.FrictionWithin 0.3N (30gf)Stopper StrengthApprox. 10N (1kgf)

Approx. 5g

Resistance

Mass:

Temperature
Coefficient: ±400p.p.m./℃

Special Specifications Available

Spring return device incorporated (Friction is approx. 3N [300gf].), Special electrical stroke (8mm, 12mm), Special machining on the shaft.

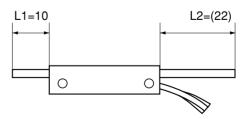
SPECIAL NOTE

When ordering special shaft length of our linear-motion potentiometers, especially models 30LP, 8FLP and 15FLP series as standard version with front and rear shaft extention, please be sure to specify the shaft length exactly when the shaft is completly pressed into the housing.

Example: In case of model 8FLP10A standard version

As you see from the above right drawing, please specify the exact length of L1 and L2 when the shaft is completely pressed into the housing.

In case of models with spring return device, the condition of spring returned is as right drawing and please specify the exact length of L1 and L2 when the shaft is completely pressed into the housing.



The condition of spring returned

